Allspring Macro Matters

Macro Matters provides a concise, comprehensive look at macroeconomic themes that matter to clients.

Could rates stay higher for longer?



RUSHABH AMIN Portfolio Manager, Systematic Edge Multi-Asset



TRAVIS KESHEMBERG, CFA, CIPM, FRM Senior Portfolio Manager, Systematic Edge Multi-Asset

Growth: Some slowing in the U.S. while global growth momentum shows improvement

Despite weaker U.S. manufacturing and retail sales data and downward revisions to previous employment numbers, U.S. growth remained positive in the first quarter of 2024—lower than in the fourth quarter of 2023 but still robust. Inflation's decline has moved real wages (wages after factoring in inflation) positive, and company earnings are expected to accelerate this year—both of which support the demand for labor.

Outside the U.S., growth is relatively weak in China and Europe, although forward-looking indicators show potential improvement in manufacturing and services. With both France and Germany slowing, though, Europe has been struggling. Germany is probably in recession already. A more ambitious rate-cutting policy by the European Central Bank (ECB) and the Bank of England (BoE) later this year will likely support international growth.

Inflation: The path from 3.0% to 2.0% will be much harder than from 9.0% to 3.0%

The markets largely viewed the latest U.S. inflation readings as positive. Despite a tick up in both core and headline inflation, the underlying data showed some positive signs. While core goods deflation halted due to higher used car prices, the share of categories signaling outright deflation increased. This aligned with our inflation breadth indicator, which continues to indicate moderation in prices. The last step toward 2.0% inflation will be harder for the Federal Reserve (Fed) to achieve and will likely require some cooling in the labor market.

Key takeaways

- O1 Growth: U.S. growth has remained robust, and global growth has stabilized further. Ongoing strong employment and surveys point to positive U.S. growth momentum.
- 02 Inflation: The Fed's preferred inflation measure—the Personal Consumption Expenditures Price Index drifted lower. However, the latest U.S. inflation data reflect slower progress in lowering inflation from 3.0% to the Fed's 2.0% target. Outside the U.S., the inflation situation continues to improve.
- O3 Rates: The market's consensus has realigned with the Fed's expectations. But, could the Fed decide to cut fewer than three times this year? With the robust growth data, the Fed will be razor focused on the labor market looking for reasons to cut. On the other side of the Atlantic, the ECB and the BoE are eyeing a June cut.

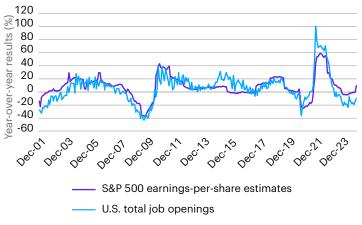
Internationally, inflation in Europe's core consumer prices has declined to 3.1% and headline inflation has fallen to 2.6%. The ECB closely watches wage growth, which has moderated to 4.6%. While this remains above the ECB's 3% target on wages, June's quarterly wage report will likely show a level below 4.0%. China's inflation has risen lately, due largely to the short-term impact of the Lunar New Year holiday, and deflation is expected to resume given weak growth and a slowing property market.

Allspring

Rates: Central bank cuts-it's all about timing

March's Fed meeting confirmed the expectation of three rate cuts in 2024 but fewer cuts predicted for 2025 and beyond. Also, the Fed's long-term neutral interest rate, which promotes growth with little inflation, was upgraded slightly to 2.6%. With the U.S. economy humming along and the labor market supported by strong demand, the three rate cuts projected for this year seem more precautionary than necessary.

Internationally, the Swiss National Bank has already delivered a surprise cut, and the ECB and BoE are sounding less hawkish. Given a much weaker growth trajectory relative to the U.S. in both Europe and the U.K., a rate cut by June seems probable and likely the start of a cutting cycle. The outliers remain Japan, which hiked this March for the first time since 2006, and China, which is expected to ease further.



IMPROVING EARNINGS SUPPORT THE JOBS MARKET

Sources: Allspring and Bloomberg Finance L.P. as of December 2023

Implications for fixed income

U.S. Treasury bonds are down more than 1% this year (as of March 25), due largely to the pare-back in rate cut expectations and strong economic data. As of the same date, higher-yielding bonds have fared better and are positive as high yield bond spreads have compressed further. We remain positive on interest rate risk medium term, and the yield pickup of higher-yielding bonds is looking more attractive as long as the U.S. economy avoids a recession and the job market remains resilient.

Implications for equities

There's been quite a bit of change in equities leadership over the past month. While Japanese equities have been leading the pack, European equities have been catching up and are now ahead of U.S. equities (as of March 25). Better-than-expected international economic data—despite improving to lower levels than in the U.S.—have enabled European equities to catch up. It's all about expectations. China remains the laggard, even after a recent rally caused by government intervention. Lower real yields, strengthening currencies, and more attractive valuations could improve international equity sentiment further. We believe focusing on quality and valuation is a prudent approach.

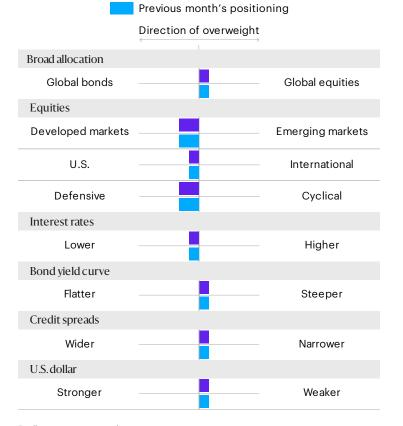
Implications for multi-asset

A global 60% equities/40% bond portfolio is up nearly 4% since the beginning of 2024 at the end of March. Strong equity results offset some bond underperformance, and diversification between equities and bonds remains strong. While we expect U.S. growth to gradually slow this year, inflation might remain sticky for a bit longer, possibly unnerving investors over the short term. The longer-term trend, though, looks favorable to us for both equities and bonds. In terms of valuations, bonds remain attractive mainly in the medium-term maturities and where there's an attractive yield pickup—and on the equity side, international and emerging markets screen positively. Momentum in bonds has slowed since the strong rally at the end of 2023 while equity momentum remains positive. We continue to expect further broadening of the equity market rally, and we might have just seen the start of that within international equities.

Allspring

Potential allocations based on today's environment

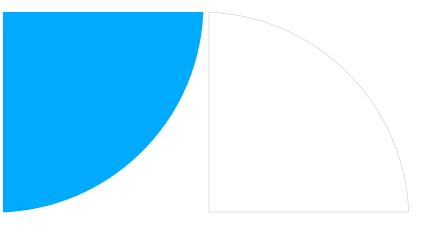
The table on the right depicts our views on short-term trends. These perspectives are developed using quantitative analysis of data over the past 30 years overlaid with qualitative analysis by Allspring investment professionals. The positioning of each bar in the table shows the direction and magnitude of an overweight.



Current month's positioning

For illustrative purposes only.

Source: Allspring Systematic Edge – Multi-Asset, based on the team's analysis of current data and trends for each category of assets.



For further information

We're committed to thoughtful investing, purposeful planning, and the desire to deliver outcomes that expand above and beyond financial gains. Visit our website at <u>www.allspringglobal.com</u>.



Contact details

FOR U.S. INVESTORS ONLY

- For retail clients, contact your financial advisor.
- To reach our intermediary sales professionals, contact your dedicated regional director, or call us at **+1-866-701-2575**.
- To reach our institutional investment professionals, contact your existing client relations director, or email us at AllspringInstitutional@allspringglobal.com.
- To reach our retirement professionals, contact your dedicated defined contribution investment only specialist, or call us at +1-800-368-1370.

FOR EMEA and APAC INVESTORS ONLY

 To reach our EMEA- and APAC-based investment professionals, contact us at AllspringInternational@allspringglobal.com.

FOR SUSTAINABLE INVESTING

 To discuss sustainable investing solutions, contact Henrietta Pacquement, head of Sustainability, and Jamie Newton, deputy head of Sustainability, at henrietta.pacquement@allspringglobal.com and jamie.newton@allspringglobal.com.

CFA® and Chartered Financial Analyst® are trademarks owned by CFA Institute.

The Personal Consumption Expenditures (PCE) Price Index reflects changes in the prices of goods and services purchased by consumers in the U.S. It is part of the Personal Income and Outlays Report issued by the Bureau of Economic Analysis of the U.S. Department of Commerce. You cannot invest directly in an index.

The S&P 500 Index consists of 500 stocks chosen for market size, liquidity, and industry group representation. It is a market-value-weighted index with each stock's weight in the index proportionate to its market value. You cannot invest directly in an index.

This material is provided for informational purposes only and is for professional, institutional, or qualified clients/investors. Not for retail use outside the U.S. THIS MATERIAL DOES NOT CONSTITUTE AN OFFER OR SOLICITATION AND IN ANY CASE IS NOT INTENDED TO BE USED IN ANY JURISDICTION OR TO ANY PERSON WHERE IT WOULD BE UNAUTHORIZED OR UNLAWFUL TO DO SO.

Allspring Global Investments[™] (Allspring) is the trade name for the asset management companies of Allspring Global Investments Holdings, LLC, a holding company indirectly owned by certain private funds of GTCR LLC and Reverence Capital Partners, L.P. Unless otherwise stated, Allspring is the source of all data (which is current or as of the date stated); **past performance is not a guarantee or reliable indicator of future results**; all investments contain risk; content is provided for informational purposes only with no representation regarding its adequacy, accuracy, or completeness and should not be relied upon; views, opinions, assumptions, or estimates are not necessarily that of Allspring and are subject to change without notice; and this communication does not contain investment advice, an investment recommendation, or investment research, as defined under local regulation of the respective jurisdiction.

FOR PROFESSIONAL INVESTOR USE ONLY WHEN USED OUTSIDE OF THE U.S.